

Design a home with personality

Traditional and timeless. Sleek and strong.

If you're looking for a versatile, low maintenance weatherboard with a natural and beautiful texture, look no further than James Hardie® fibre cement cladding.

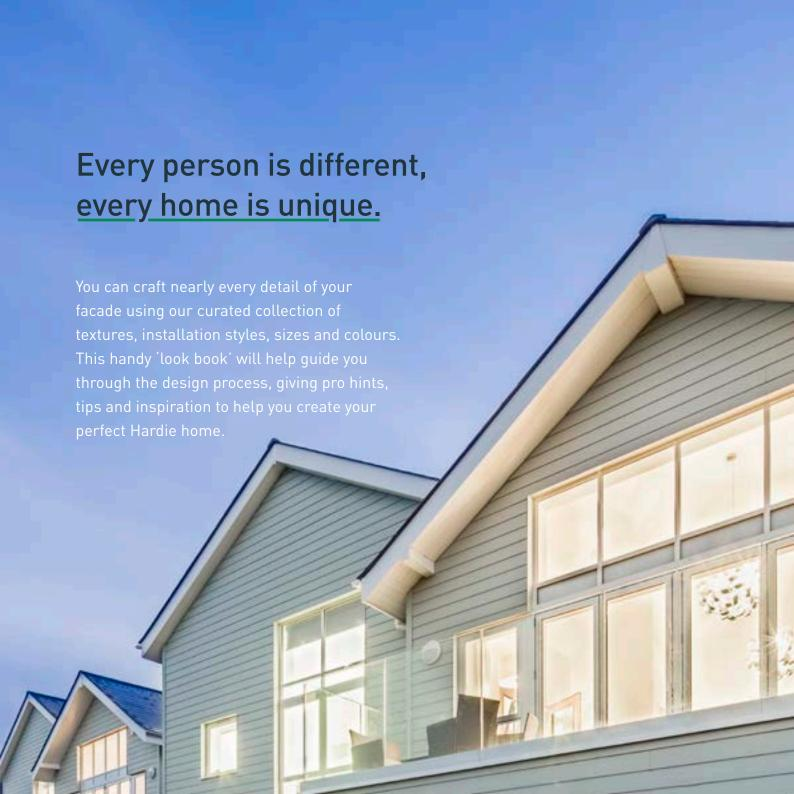
It's the facade of choice for builders, architects and homeowners alike, protecting and beautifying millions of homes worldwide.

Get inspired

www.jameshardie.co.uk/inspiration







Setting the tone



Creating excitement with warm colours

Warm colours evoke excitement. When juxtaposed with their cooler counterparts, warm colours appear larger, more prominent and easier to view. On this home HardiePanel® cladding in Traditional Red is combined with Boothbay Blue HardiePlank® weatherboard.

Creating a modern look with cool colours

As much as colour can add to a house, sometimes it looks best not to use any at all. Don't be afraid to have an all-white facade. White reflects light and will actually appear to vary in tone throughout the day.







New England style

New England style architecture is bang on trend right now. Mix a full wrap pastel accented with Arctic White chunky fibre cement trims to re-create the look. This riverside home along the Thames never fails to impress in Light Mist HardiePlank® cladding.



Using calming colours

The pastels are especially powerful for creating calm in urban settings. Exude classic elegance and create a calming sanctuary using colours such as Soft Green, Light Mist, Boothbay Blue and Pearl Grey.

Complement your environment

Mirroring your surroundings is a perfect way to make a property truly belong. To create an elegant facade in rural settings, look to use colours from the environment. In urban locations, take inspiration from local architecture too.




Outdoor living in style

Perfect to complement a natural setting, here this bespoke garden room looks right at home nestled amongst the trees at this Cambridgeshire residence.







Room with a view

Here we see a stunning waterside home, fully in-keeping with the landscape in Boothbay Blue HardiePlank® weatherboard.





Optical illusions

A house can look smaller using strong contrast in colours or using light and dark colours together. This is not always a bad thing and can actually enhance the design.

If you like deeper colours and don't want your house to look smaller, avoid using a white trim; instead use a mid-tone-colour trim to make the main colour look brighter.



Achieving contrast

Using black or grey creates a confident look that can be mixed with almost any material. On this property, the homeowner chose Iron Grey in Cedar texture, and used light grey architectural features mixed with red brick to make a dramatic design statement.

$Monochrome\ holds\ timeless\ appeal$

This property in Chichester stands out from the crowd in Midnight Black HardiePlank® weatherboard. Our factory finish baked on colour also ensures minimal fade resistance against damaging UV rays.





THE LOOK Bold and brave

A warm welcome

To bring your home to life use an alluring, warm colour that feels so inviting you almost want to touch it. Here Traditional Red was chosen to re-clad this traditional property when the existing wood cladding started to rot.



Mixing colours

The number of colours used in an exterior scheme depends on the individual home and how many details there are to highlight. Also, this is down to homeowner style and personality: exteriors can be just as subject to individual tastes as interiors are.







Horizontal

Full wrap horizontal lap is often used to give a more classical finish. A time honoured facade style, lap cladding has been used in UK house design since the 16th century.



Horizontal half wrap

Half wrapped homes offer a more modern twist on the classical shiplap style, enabling a mix of materials to be used. Here Boothbay Blue cladding complements local yellow brick to offer a strong design contrast.

DESIGN IDEAS

Create interest with installation styles



Mix and match

A mix of both horizontal, vertical and diagonal cladding styles can really add architectural interest to a property. Use the same colour or complementary shades to create curb appeal.



Have fun alternating colours

For a more carefree, playful facade why not shake things up with a combination of colours intermixed? This property uses complementary shades of blue and grey to really make the design 'pop'.



Open joint style

Emulate the French classic, 'claire voie' style cladding with open joint installation to achieve a sleek, flat aesthetic.






Framing your design

Either an exact colour match or lighter trim colours are usually the safest choice, since the eye goes to the lightest colour in a combination first and, in most cases, you are using trim to emphasise your home's most interesting architectural features.







Bringing definition and depth

For those feeling brave, you can also use contrasting colours on your windows and soffits against your chosen facade to really enhance a home's design. Anthracite Grey windows can look stunning offset against Pearl Grey or Sail Cloth trim.



Combine with brick or stone

From orange brick through to grey slate or yellow stone, with our extensive range of 21 colours, we have a weatherboard to suit any regional brick or stone. Here Iron Grey HardiePlank® cladding is used to beautifully accent these rustic red and black farm style bricks.







Complement with wood or render

On this home, Light Mist HardiePlank® weatherboard and Anthracite Grey windows are combined with crisp white render and treated timber to give this home a truly unique personality.



Why choose smooth?

If you want to mimic the urban ashlar render style, or to create a more contemporary design, opt for smooth. HardiePanel® cladding in Arctic White is shown here paired with natural wood and aluminium.







Why choose cedar?

If you love the look of painted wood but don't want the hassle of ongoing maintenance, our cedar texture is perfect for your home. Our advanced fibre cement offers all the beauty of wood, but is rot, fade, warp, weather and fire resistant.

Transforming a tired 1960s detached home

This stunning refurbishment saw an extension and new build garage block transformed with render and Soft Green HardiePlank® weatherboard, brought together to create an elegant countryside retreat.





The property, located near Galleywood Common in Chelmsford, was originally a self-build home constructed in the 1960s. Over time, the house aged badly and the owners decided a full refurbishment was due.

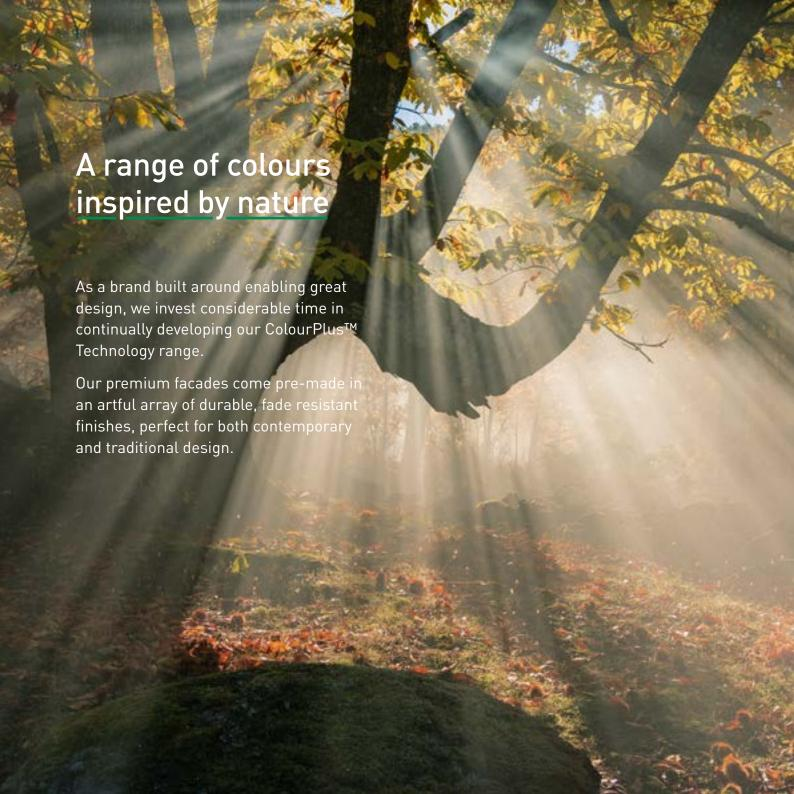
Hyland Homes was commissioned to overhaul the property through construction of a large extension and detached garage block. The end result is a complete transformation into what is now a highly desirable, classically designed home.



"HardiePlank $^{\mbox{\tiny (B)}}$ is our 'go to' recommendation for any homeowner wanting a classic facade that endures."

Charley Kober, PGR Builders & Timber Merchants

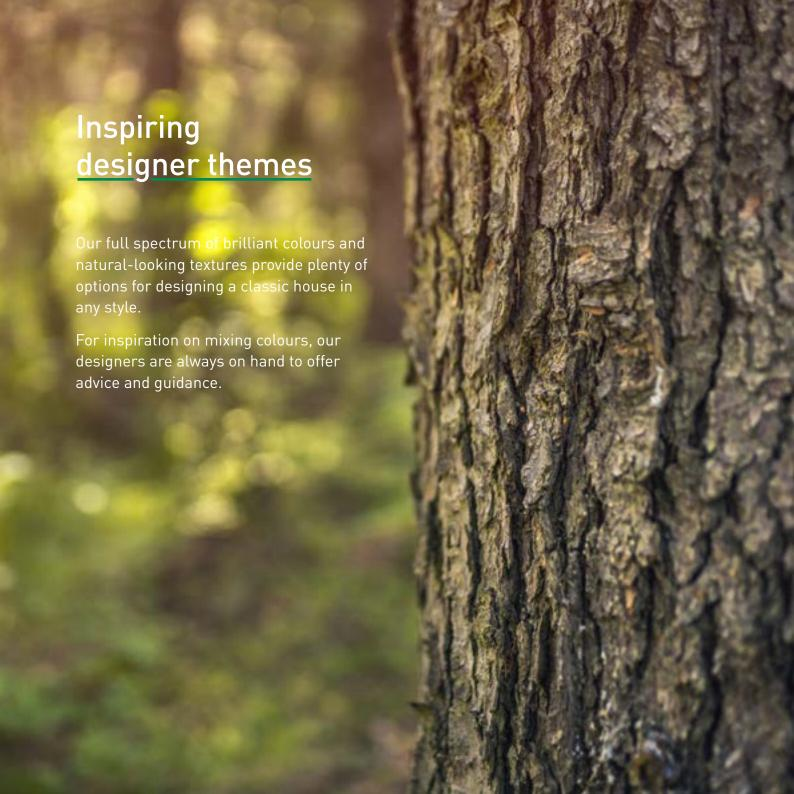




Colour collections

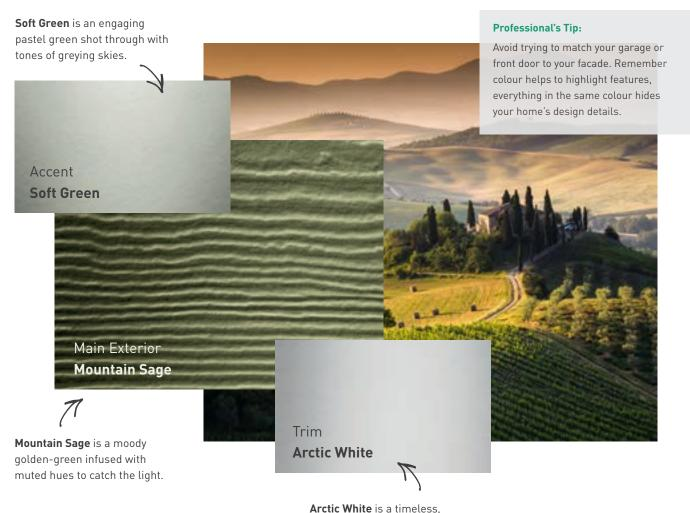
21 colours inspired by nature, in cedar and smooth finishes





Moodboard Fresh collection

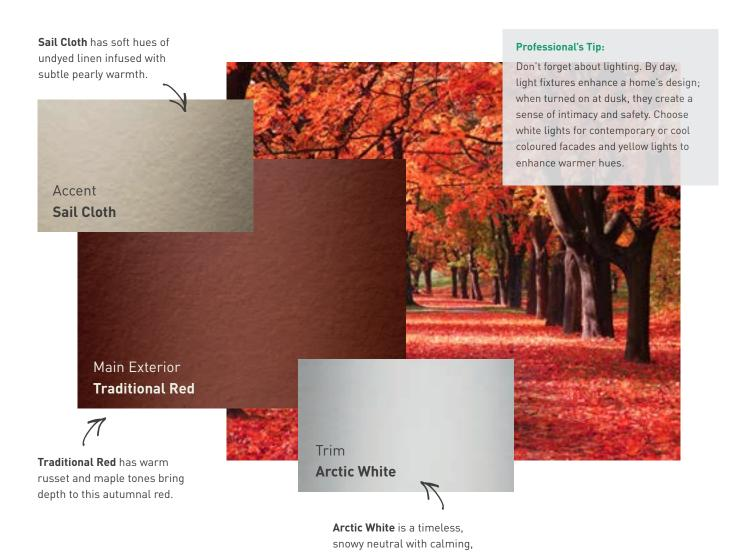
Lush and verdant like a summer garden, these silver greens and soft creams mirror the freshness of new leaves and soft petals. Ideal as an accent, these contemporary tones also come into their own as a main colour for a more design-led feel or clever alternative to white and grey.



snowy neutral with calming, cool grey undertones.

Moodboard Warm collection

Vibrant and tactile, these reds and browns are imbued with the warmth of sunbaked earth and strength of timber. Choose from deeply pigmented traditional shades to more muted tones capturing the essence of classic terracotta rooves and beautifully aged ash.



cool grey undertones.

Moodboard Cool collection

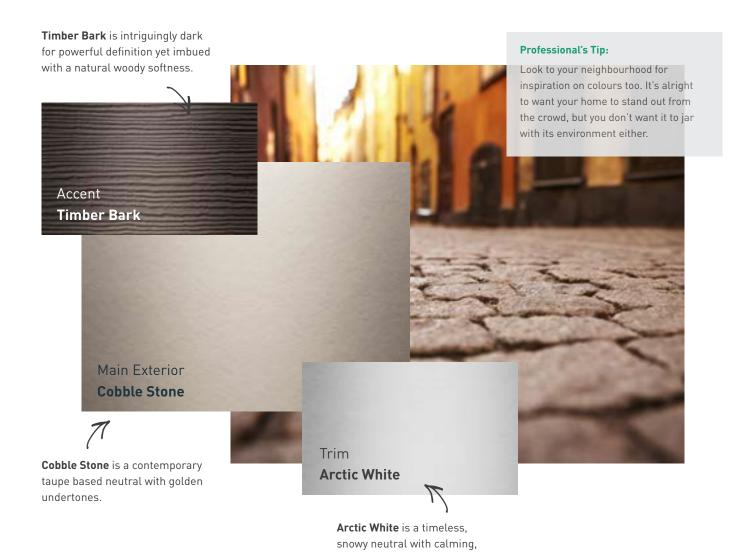
Inspired by the English seascape and its changing skies, calming blues and off whites evoke the chic of classic beachside living. Whether it's night sky blue or cloud grey, these chic shades offer instant transportation to the stark beauty of the coast, perfect for achieving that classic weatherboard look.



Arctic White is a timeless, snowy neutral with calming, cool grey undertones.

Moodboard Neutral collection


Always in style, the clean, contemporary beauty of neutral and pastel hues never fails to deliver a serenely minimalist feel. Mix up different textures for an edgier look, or contrast bright with dark for added impact.



cool grey undertones.

Moodboard Grey collection

Elegantly sophisticated or mutedly industrial, grey is the insider's choice for pared-down style and subtle drama. Whether it's the graphic lines of darkest charcoal or the glow of softest pearl, used as an accent or as a block colour, grey shades remain effortlessly classic.



Arctic White is a timeless, snowy neutral with calming, cool grey undertones.

Product information

Products

Made from advanced material fibre cement, James Hardie cladding is an engineered cellulose-fibre and cement composite that offers the ultimate in fire, moisture, rot and pest resistance. Our products are quick and easy to install, and are available with complementary tooling and accessories to provide the perfect finish.

Cedar



Available in 1-2 weeks' lead time

HardiePlank® MetalTrim Outside Corner



HardiePlank® MetalTrim Internal Corner





Lap Starter Ventilation Grill

Smooth



Standard

Available in 1-8 weeks' lead time, colour dependent



HardieTrim®



Product Dimensions

HardiePlank®	3600 x 180 x 8 mm
HardiePlank® MetalTrim Outside Corner	3 metres
HardiePlank® MetalTrim Internal Corner	3 metres
Hardie Ventilation Grill	3050 x 1220 x 8 mm
HardieTrim® NT3	3655 x 90 or 140 x 25 mm

Coverage

Approx 2 planks required per square metre

Accreditations

- A2 s1-d0 non combustible
- CE
- BBA certified



Accessories



HardieSeal® Edge Coating

Our ColourPlus™ matched paints, compatible with the factory finish, are essential for the correct and warranted installation of James Hardie cladding materials.



HardieBlade™ Edge Coating

Specially designed to produce only a very low amount of dust, this circular blade is perfect for straight-cutting James Hardie® cladding products.



EPDM Tape

High quality EPDM tape protects wooden battens from the elements and ensures clean joints. Available in 20m rolls of 60, 80, 100 and 120mm wide.



HardieGuillotine™

Custom-designed manual tool that cuts HardiePlank® cladding fast and accurately every time, with no breaking, chipping or sawing dust.



Gecko Gauge

The Gecko Gauge is like an extra set of hands for fast, accurate HardiePlank® cladding installation.



Get inspired at

www.jameshardie.co.uk

To order a free sample or for more information, contact: info@jameshardie.co.uk



© 2019 James Hardie Building Products Ltd. All rights reserved. TM and ® denote registered trademarks of James Hardie Technology Ltd. A James Hardie 10 year warranty applies to all our fibre cement products. Please see www.jameshardie.co.uk/warranty for terms and conditions.

Image copyrights: Page 9, top right: © Cambridge Garden Studios. All other images © Daniel Hundven-Clements Photography

